

Oregon TECH Board of Trustees

Welcome to the Oregon Institute of Technology Board of Trustees

Orientation

January 20, 2015



Oregon TECH

Vision & Strategic Plan Highlights: Who we are and where we're going

Brad Burda, Provost

Board of Trustees Orientation January 20, 2015

Strategic Plan Development

Specificity and metrics

Align budget with targets

10 years is too long



Oregon Tech: 2020 Vision

Oregon Tech will be a nationally recognized, public polytechnic university delivering in-demand, industry-focused degrees and graduates ready to meet workforce needs in Oregon and the Northwest.



Measuring success by...



Growing and transforming



Expanding access for Oregon students



Diversifing financial resources







Relevant

- Applied
- Specialized

Hands-on

- Small classes
- "Doing" in practice not theory

Polytechnic

- Industry related
- Student ROI

Real World

- Globally competitive
- Real Skills for Real Jobs in Real World





Goal #1: Student Success





Retention



Intern-/Externships



Graduate Success



Goal #2: Faculty and Staff Success



Diverse Faculty Tracks



Diverse Faculty & Staff



Supported Faculty & Staff

Goal #3: Economic and Workforce Connections



Academic Master Plan



Partnerships



Sustainability





Goal #4: Student Access and Diversity



Broad Diversity



Oregon Students



Rural Focus



Goal #5: University Financial Success





Enrollment Segments



Facilities Master Plan



Endowment Growth

Looking Ahead...

New Board

Legislative Session

Changing Higher Ed Landscape







Academic Report


Brad Burda, Provost

Board of Trustees Orientation January 20, 2015



- University's reputation is built on the work of its faculty
 - National rankings
 - Quality of academic programs
 - Teaching excellence
- Change
 - Internal
 - External
- Opportunity
 - Unique mission and industrial partnerships
 - Reinvestment in academics







Governance



- Strong Dean model
 - Policy changes
 - Budget and authority
- Board of Trustees

- HECC
- Presidents' council
- Provosts' council
- Program approval process
 - Campus
 - Board
 - Provosts' council
 - HECC




Budget



- Five year projection
 - 2.5% enrollment increases
 - 3% tuition increases
 - Maintain minimum 5% fund balance
- Equipment \$550,000
- Professional development -\$1,000

- HECC
 - CSL \$624 million
 - \$755 million ask
- OBF



Academic plan

- Enrollment Target 5,500 Headcount by 2020
 - 300 Klamath Falls
 - 300 Wilsonville
 - 300 On-Line
 - 100 Extension
- Formalized plan
 - Environmental scan
 - New programs/initiatives academic themes
 - Facilities and staff





Academic plan (cont)





- New programs
 - BS in Emergency Medical Systems Management
 - BS in Optical Engineering (Dual major ETIC funded)
 - BS in Health Informatics
 - BS in Systems Engineering and Technical Management (Dual major – ETIC funded)
 - MS in Engineering (in approval process ETIC funded)
 - BS in Population Health Management
 - MS in Marriage and Family Therapy











On-Line

- Five programs brought totally on-line
- New faculty track
- Departmental incentives addition to stipend/release model
 - 0.25 release for each multiple of 100 HC
 - \$3,000 stipend for each multiple of 50 HC

Applied research and scholarship

- Supported by Office of Sponsored Projects & Grant Administration, Office of Innovation & Technology Transfer, Office of Strategic Partnerships
- Connected to our educational mission
- Scholarship

Initiatives



- General Education
- Rural Health Care
- ETIC
- STEM
- Cornett remodel new academic building
- Klamath promise



Conclusion

- Change
- Opportunity
- Questions or comments







Oregon TECH Board of Trustees

Budget and Fiscal Management Current and Future

Mary Ann C. Zemke, CPA MBA
Vice President Finance and Administration

Board of Trustees Orientation January 20, 2015

BUDGET & FISCAL MANAGEMENT

- Fund Accounting Education & General Fund (E&G)
- Major Funding Sources for the E&G Fund
 - Changes in State Appropriation Allocation
 - Changes in Tuition and Fee Setting
- Current Budget Approval Process
- Future Budget Approval Process
- Fund Balance Policy





FISCAL MANAGEMENT Fund Accounting in Higher Education

- Method of classifying resources in accordance with their intended source and use
 - "Know purpose and restrictions of the source of funds" key to understanding
- Funding sources are classified so that they comply with activities or objectives as specified by donors, regulations, restrictions, or limitations imposed by sources outside the institution





FISCAL MANAGEMENT E&G Operating Funds

 Primary Operating Fund - Education and General Fund

E&G - General Educational Operations





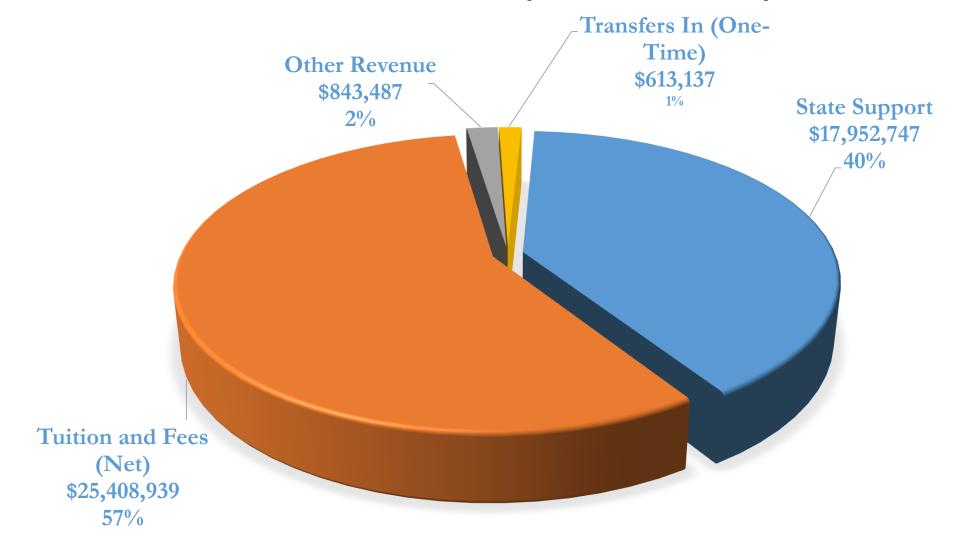
FISCAL MANAGEMENT Major Funding Sources E&G

- Government Funding Appropriations authorized by State of Oregon 40% FY 2014
- Student Tuition net of fee remission
- Student Fees-Course fee, application fee so forth, excludes non-academic fees used for student activities
- Student Tuition & Fees 57% FY 2014
- Other Revenues Interest income, indirect cost revenue, late fees, so forth – 3% FY 2014





E&G FUND SOURCES (ACTUALS) FY14





BUDGET & FISCAL MANAGEMENT Major Funding Resources E&G Uses

- Primarily for Compensation Our People 79%
- Largest Functional Areas

| _ | | |
|--|-----|----|
| Instruction | 59% | |
| Academic Support | 12% | |
| Student Support | 7% | |
| Institutional Support | 12% | |
| – Physical Plant/Utilities | 8% | 99 |
| Athletic/Other Support | 2% | |





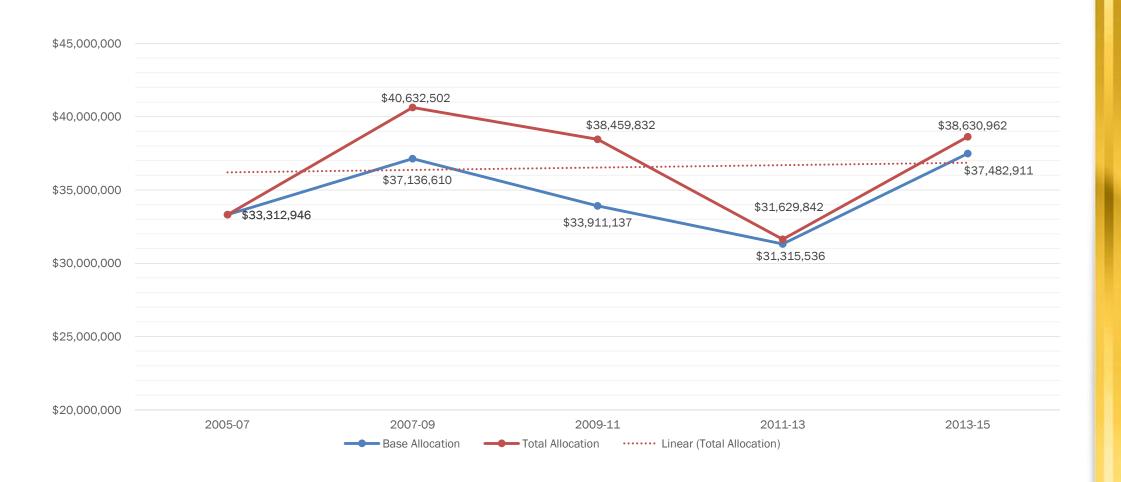
BUDGET & FISCAL MANAGEMENT Funding Sources-Appropriation

- State Appropriation
 - 2014-15 allocation based on RAM established by OUS and approved by SBHE
 - 2015-16 and future allocation of Public University Support funding based on Outcome Based Funding through HECC





E&G Allocation History-Biennial Base Allocation vs Total Allocation







BUDGET & FISCAL MANAGEMENT Funding Sources-Tuition & Fees 2015-2016

- Tuition and Fee Setting 2015-16 Process SBHE
 - SBHE Finance and Administration Committee has provided the general guidance and expectations
 - With passage of SB 270, all public universities were exempted from state rulemaking requirements for the tuition and fee setting process
 - Required to engage enrolled students and student government in the process



BUDGET & FISCAL MANAGEMENT Tuition & Fees 2015-16 (continued)

 Oregon Tech has established processes and advisory committees that address student involvement

 Joint recommendation of the recognized student government and President Maples transmitted and presented to SBHE





Funding Sources Tuition & Fees 2015-2016 (continued)

- -SBHE/Universities may not increase the total amount of tuition and mandatory enrollment fees by more than 5% annually unless the board first receives approval from:
 - The Higher Education Coordinating Commission or Legislative Assembly
- April 2015 Board meeting VP F&A present tuition & fee recommendation to full Board for "Endorsement"
- June 2015 SBHE meeting present for approval; Trustees after July 1



BUDGET & FISCAL MANAGEMENT Funding Sources-Tuition & Fees 2016-2017

- Following Tuition and Fee language in SB 270 Section
 10. (1) Oregon Tech's governing Board shall:
 - Establish process for determining tuition and mandatory enrollment fees and provides for participation of enrolled students and recognized student government (ASOIT)
 - Request that President Maples transmit to the Board the joint recommendation with recognized student government
 - Board is responsible for authorizing recommendation



Funding Sources Tuition & Fees 2016-2017 (continued)

- Board can also establish or eliminate any incidental fee for programs under their supervision or control found by the Board to be advantageous to the cultural or physical development of students
- In determination of tuition and mandatory enrollment fees for UG students who are enrolled in a degree program and are qualified to pay resident tuition:
 - -Board may not increase the total of tuition and mandatory enrollment fees by more than five % annually unless the Board first receives approval from:
 - » HECC (Higher Education Coordinating Commission) or The Legislative Assembly



Funding Sources Tuition & Fees 2016-2017 (continued)

- Board shall attempt to limit annual increases in tuition and mandatory enrollment fees for undergraduate student who are enrolled in a degree program and have establish residency in Oregon to a % that is not greater that the % increase in the Higher Education Price Index, as compiled by the CommonFund Institute
 - For 2014 = 3.2%
- Board may not delegate authority to determine tuition and enrollment fees for degree enrolled, resident UG students





Funding Sources Tuition & Fees 2016-2017 (continued)

 Board may not delegate the authority to determine tuition and enrollment fees for degree enrolled, resident UG students

 Finance & Facility Committee will need to recommend Tuition & Fee Setting Process for full Board action in fall 2015 or adopt current SBHE process





BUDGET MANAGEMENT Current Budget Approval Process

- Oregon State Board of Higher Education (SBHE) approved university operating budgets based on revenue estimates
- Primary purpose allocate state appropriations amongst seven Oregon public universities
- Oregon Tech management establishes process for developing more detailed revenue and departmental expenditures budgets



Board of Trustees

BUDGET MANAGEMENT Current Budget Approval Process (continued)

 SBHE monitors all fund revenues and expenditures against adopted budget and projections on a periodic basis

SBHE questions any significant variations in the periodic projections

 SBHE will approve 2015-2016 student tuition rates and mandatory fees – June 2015



BUDGET MANAGEMENT Future Budget Approval Process

- Initial budget approval process-presentation to the Board of the E&G fund estimates of revenues and expenditures July 2015 "Preliminary Working Budget"
- President Maples approves a "Preliminary Operating E&G Budget" in August with input from Executive Staff

 Official "Adopted Operating Budget" finalized in mid October and approved/adopted by Board



BUDGET MANAGEMENT Future Budget Approval Process (continued)

- Initial budget approval process-presentation to the Board of the E&G fund estimates of revenues and expenditures July 2015 "Preliminary Working Budget"
- President Maples approves a "Preliminary Operating E&G Budget" in August with input from Executive Staff

 Official "Adopted Operating Budget" finalized in mid October and approved/adopted by Board





BUDGET MANAGEMENT Future Budget Approval Process (continued)

- Periodic Management Reports presented to Finance & Facilities Committee of the Board
- Reports monitor actual revenues and expenditures against adopted operating budget
- Periodic Reports:
 - July-October prepared in November
 - November-February prepared in March
 - March-June prepared August (after closing of year end)





BUDGET MANAGEMENT 2015-16 E&G Budget Development

- Project major revenues state funding, tuition & fees
- Identify primary expenditures assumptions planned salary increases, anticipated health and retirement cost increases, commitments/contracts, initiatives, new positions so forth
- Office of Budget & Resource Planning (BRP) works with divisional leaders and their respective units to develop the preliminary working budgets





BUDGET MANAGEMENT 2015-16 E&G Budget Development (cont.)

 Adopted Operating Budget -Finalization of the detailed budgets typically occurs in the September-October timeframe –Reasons why?

Fiscal Year vs Academic Year

Uncertainties





BUDGET & FINANCIAL MANAGEMENT E&G Fund Balance

- Responsible fiscal management adequate reserves (fund balance)
- Fund Balance Policy
- Current policy SBHE Target biennial of ~10% of revenues (E&G)
- President shall inform SBHE if below 5% or above 15%



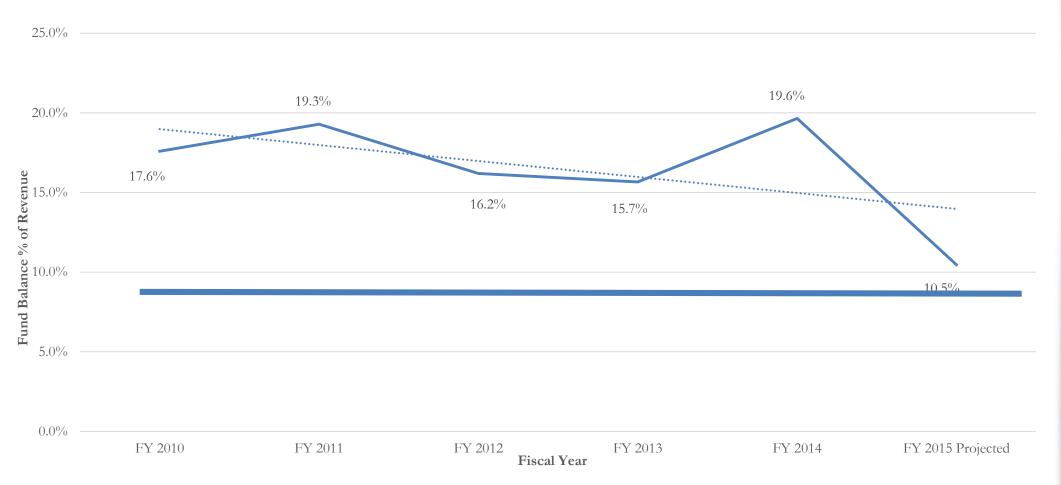


BUDGET & FINANCIAL MANAGEMENT E&G Fund Balance (continued)

- Oregon Tech Board Responsibility Review current policy modify if needed
 - Maintain balance sufficient to stabilize operating revenue stream
 - Cover unforeseen contingencies = to ~ 1-3 months of annual budgeted revenues
 - Due to the nature of the income (tuition, fees, state appropriation) not to exceed 3-4 months or 15-20%
 - -Currently ~ 1.8 months



Ending Fund Balance as % of Revenue E&G Funds FY 2010-2015







BUDGET & FISCAL MANAGEMENT

Questions?







Student Affairs

Erin Foley, VP for Student Affairs and Dean of Students

Board of Trustees Meeting January 22, 2015






Student Affairs


- Overview: Mission Statement, SA Superheroes, Strategic Plan
- Student Profile: Enrollment,
 Demographics
- Campus "Life": Campuses, Co-Curricular Experiences
- Student Enrollment Management (SEM)
- Diversity

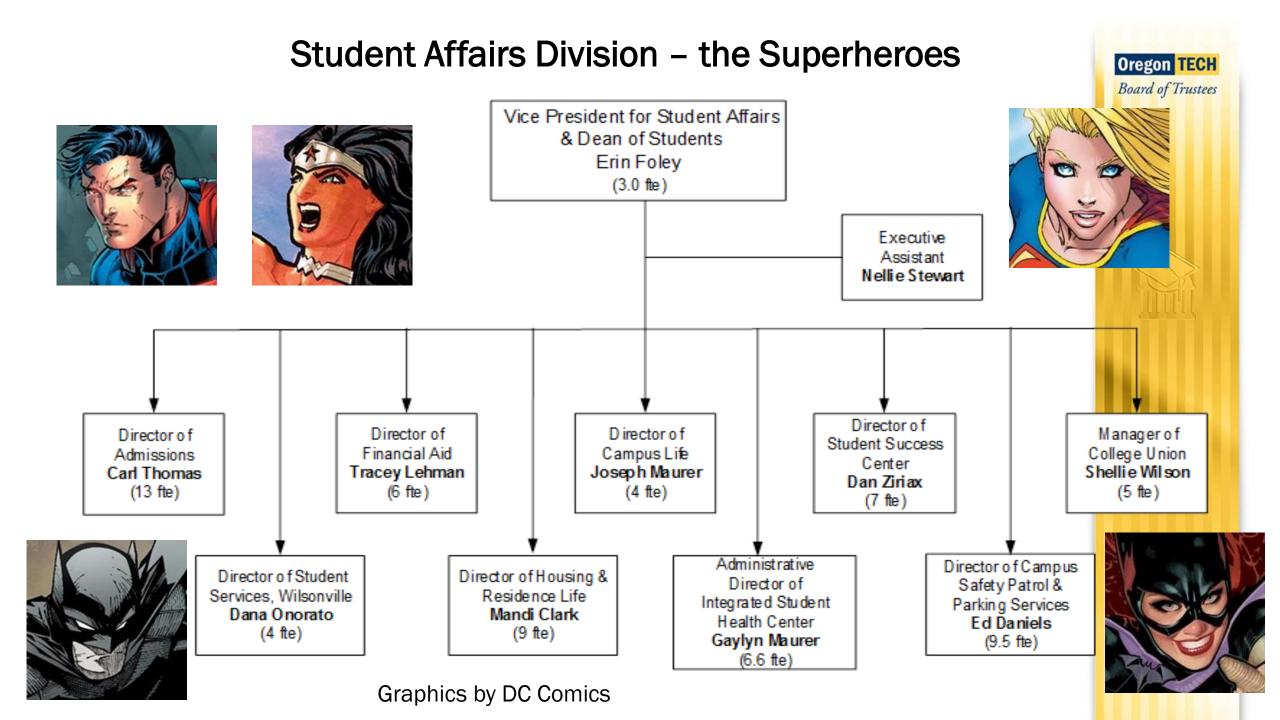




Mission Statement

The Student Affairs Division affirms the University's mission by enhancing Oregon Tech's dynamic learning community through opportunities for access, development, and success. Student Affairs departments collaborate with students, faculty, staff, and external communities to promote engagement, encourage wellness, and support persistence to graduation, as well as the realization of educational and professional aspirations for students and alumni.





SA Strategic Plan, 2015-2020

- 1. Provide and promote an exceptional experience for every student from initial contact throughout their life as a student, graduate and alumnus.
- 2. Serve as a model of diversity, equity, inclusion, and collaboration in everything we do.
- 3. Prioritize decisions to maximize effectiveness and efficiencies.
- 4. Assess and advocate for adequate physical space, facilities and equipment that ensure safe and productive environments that improve student success and performance.



Student Profile - Enrollment

| Year - Fall | Students |
|-------------|----------|
| 1999 | 2814 |
| 2000 | 2842 |
| 2001 | 3088 |
| 2002 | 3139 |
| 2003 | 3236 |
| 2004 | 3373 |
| 2005 | 3351 |
| 2006 | 3157 |
| 2007 | 3318 |
| 2008 | 3525 |
| 2009 | 3927 |
| 2010 | 3797 |
| 2011 | 3912 |
| 2012 | 4001 |
| 2013 | 4414 |
| 2014 | 4273 |

| Klama | th Falls | 2 | 2,232 | |
|-------|---------------------|---|----------------|--------------|
| | Wilsonville | 8 | 314 | |
| | Online | 4 | 123 | |
| | Boeing | 1 | L78 | |
| | DH Chemeketa | 5 | 59 | |
| | DH La Grande | 3 | 37 | |
| ACP/H | ST | 5 | 530 | |
| | Resident Non-res | | 3,209 L,064 | <u>(75%)</u> |

Klamath County

Washington County

Clackamas County

Multnomah County



695

406

297

283

Student Profile - Demographics



| | Tuition | Fees | Term Total | Academic Year |
|-----|---------|-------|------------|------------------|
| EOU | \$2,040 | \$470 | \$2,510 | \$7,530 |
| OIT | 2,325 | 490 | 2,815 | 8,445 |
| OSU | 2,292 | 482 | 2,774 | 8,322 |
| PSU | 2,205 | 421 | 2,626 | 7,878 |
| SOU | 2,133 | 465 | 2,598 | 7,794 |
| UO | 2,760 | 494 | 3,254 | 9,762 |
| WOU | 2,255 | 503 | 2,758 | 8,274 |

63.2% expect to get a job to help pay for college (up from 47.4% in 2001)

| 15 | 3-14 Total Fee | Re | missions | |
|----|--------------------------------|----------------|------------------------------------|----------------------------|
| | Aid Type | | Total | % of Category |
| | Total | \$ | 2,508,771. | 100.00% |
| | Athletic | \$ | 599,955. | 23.91% |
| | Admission | \$ | 924,458. | 36.85% |
| | Veteran | \$ | 275,456. | 10.98% |
| | Graduate | \$ | 173,161. | 6.90% |
| | Other | \$ | 535,741. | 21.35% |
| 10 | 2-13 Total Fee | D _O | micciono | |
| 12 | 2-13 IU(a) FEE | RE | 11115510115 | |
| | Aid Type | | Total | % of Category |
| | | | 10 001 | 70 of oatogory |
| | Total | \$ | 2,017,736. | 100.00% |
| | | \$ \$ | | |
| | Total | | 2,017,736. | 100.00% |
| | Total Athletic | \$ | 2,017,736. 149,720. | 100.00% 7.42% |
| | Total Athletic Admission | \$ | 2,017,736. 149,720. 898,189. | 100.00% 7.42% 44.51% |

"Other" includes: Institutional support of initiatives and scholarships; i.e., Math Counts, pageants, exchange students from another country; and OIT supplemental grant.



Campus "Life" – Campuses: K-Falls

7 categories of clubs:

- Academic/Professional (22)
- Cultural (4)
- Greek Life (2)
- Recreational/sports (11)
- Religious/Spiritual (3)
- Service (2)
- Social (2)



9 student programs:

- ASOIT (student gov't)
- Campus Activities Board
- Diversity Center
- The Edge (newspaper)
- Oregon Tech Broadcasting
- Outdoor Program
- Res Halls Association
- Women's Resource Center
- Veterans Association



Campus "Life" - Campuses: Wilsonville

12 student clubs:

- 3D Printing
- Computer Tech Club
- **IEEE**
- Inventors Club
- **Outdoor Club**
- **Robotics Club**



- Society of Women Engineers
- Solar Hope
- Study Club
- Sustainability Club
- Tech Owls in Action
- Technologists in Training (CLS)





Campus "Life" - Co-Curricular Experiences

- Service Learning
- Leadership Academy
- Student Employment
 - Peer Consultant, Resident Advisor, Student Success Mentor, office aid/proctor, office support, leadership positions (student programs), ITS
- Externships/internships (both paid & unpaid)





Strategic Enrollment Management (SEM)

Team members:

- Provost and VPSA, Co-chairs
- Directors of Admissions, Financial Aid; Registrar
- Academic Deans
- Associate VPs
- Retention Coordinator; SSC Director
- Articulation Agreements
- Business Affairs, Marketing representatives



Strategic Enrollment Management (SEM)


Three legs of the SEM stool:

1. Recruitment

2. Retention

3. Pipeline partnerships





Faculty, Staff & Student Diversity

• Faculty & Staff of Color = 15.29%

- Students of Color
 - Fall 2014: 26.6%
 - Fall 2013: 24.7%
 - Fall 2012: 20%



 International – students from 20 countries; 2 from Finland this term





Legislative Student Access and Success

Lita Colligan, Associate VP for Strategic Partnerships and Government Relations

Board of Trustees Meeting January 22, 2015



Oregon Tech's Legislative Strategy

Oregon TECH

Board of Trustees

- Align interests with all seven public universities through Presidents' Council, Provosts' Council, Legislative Advisory Council
- Align interests with community colleges OCCA
- Focus advocacy with Technical and Regional Universities (TRU) including utilizing a lobbyist in Salem
 - Public University Support Fund: Governor's Recommended Budget (\$624M) is a flat budget; cannot achieve 40-40-20 growth nor needed student support services with this budget



Legislative Support

Oregon TECH

Board of Trustees

• TRU Operations: Supplemental appropriation (\$17M in 2015-17) for the TRUs to compensate for costs associated with unbundling of system

• Sports Lottery at full 1%: ~ \$11M (women's sports, non-revenue sports, Title IX: GRB includes \$0; moves to Oregon Opportunity Grants; reduces sports budget by 20%)

 Oregon Opportunity Grant Expansion: \$62M (GRB) (advocate to include all students of all ages, 4 years and transfer students)

 Capital: Phase 1: Center for Excellence in Engineering and Technology: \$10.92M GO bonds (\$10.17M XI Q Bonds, \$0.750M XI G Bonds, \$1.712M institutional funds)



Other Legislative Issues

- STEM Council Recommendations: Support
 - Continuation of STEM Hubs: Oregon Tech leads South Metro-Salem STEM Hub that catalyzes student motivation, preparation for STEM careers.
 - Strategic Talent Industry Council to make strategic investments in post-secondary, industry-driven programs (like ETIC for healthcare, energy, and manufacturing), so we can continue innovating in response to new markets.
- Measures to Prevent Sexual Assault on Campus:
 We are engaged with all seven universities in evaluating our reporting and response process and training staff.
- Voter Registration on Campus:
 We will work with students to expand access.
- Need-based Aid for Undocumented Students







Capital Projects on "Tier One" List

- Total Public University Request: \$351M in state funding; GRB includes \$275M
- Deferred Maintenance: \$72M (Oregon Tech's share is about \$2M)
- Cornett-Center for Excellence in Engineering and Technology
 - Phase 1: \$12.63M newly constructed, 2level, 40,000 gsf engineering and technology center
 - Phase 2: \$18.3M Cornett East Wing Modernization, 63,500 gsf
 - Phase 3: \$17.2M Cornett West Wing Modernization; 56,500 gsf
 - ADA, Environmental, Seismic and added capacity for Civil, Mechanical, Renewable






STEM Focus has high returns






Non-STEM: 4.3 unemployed people for every 1 job







Using Growth and Innovation to Reach 40-40-20



- Increase by 23% to meet graduation targets
 (2.5% net gain per year)
- Improve graduation rates through proven retention strategies and expanded financial aid
- Ready the university for students who currently don't have adequate access: lowincome, first-generation, rural, and students of color
- Advocate for funding & diversity revenue streams so we can support Oregon's next generation of college graduates



Delivering Value to Oregonians

- Oregon Tech has a rich history in Oregon and the Pacific NW
- Oregon Tech continues to enhance its reputation nationally as a quality polytechnic university with high ROI, hands-on education, and real-world knowledge transfer
- Oregon Tech is a key component of Oregon's economic vitality and the State's 40-40-20 goals





Oregon Tech's 2015 Legislative Schedule

Oregon TECH

Board of Trustees

- Jan 12 14: conducted advocacy with all universities and colleges
- Feb 2: Committee hearings begin
- Feb-Mar: Co-chairs' budget released
- April: Roadshow budget hearings
- May: Revenue Forecast Released (for final budget)
- May 19: TRU day in capitol please save the date
- Late May/Early June: University budget bill released
- July 11: Sine die for 2015 session



Role of the Board



- Be available to advocate by phone, letter, at hearings or in capitol
- Participate in Editorial Board meeting and other outreach
- Work with Government Relations and Communications staff so messages a consistent and effective
- Utilize contacts and relationships with your legislators around the state ~ open doors and open minds!





Communications and Outreach Support

Managing Messaging for Transparent Communications

Di Saunders, AVP Communications and Public Affairs

Board of Trustees Meeting January 22, 2015

Foundations of Oregon Tech Communications





Transparent

- Important as public entity
- Critical for credibility, reputational capital



Timely

- Internal
- External



No surprises

- You'll hear it from us first
- Heads up both ways

Avoiding an "Oops"





Social Media

- Need to wear your Board hat even with personal social media
- Once posted always searchable



Media Calls

- Don't respond if you're not prepared
- Call Di



Grocery-Store Line Accountability

- You're always "on" as a Board member
- Listen, support, be careful making promises

Teaming up on Outreach





Messaging

- Board-related work (eg, tuition, enrollment, budget, etc.)
- Urgent or emergency issues



Media Outreach - Proactive

- Editorial board meetings
- Commentary pieces, Letters to Editor



Media Responsiveness

- Responding to media inquiries
- Timeliness and transparency (what are the limits)

Other opportunities to spread the word on Oregon Tech





Community Outreach

- Chambers, Rotary Clubs, Etc. presentations
- Your work-related speeches (adding OIT "pepper")



State, Regional, National Opportunities

- Conference speaking engagements
- Legislative Testimony



Speeches, Talk shows

- Graduation, other campus-related speeches
- Radio, Web opportunities